



24

# LED Control & Dimming

Pages 645-650

RGB Controllers | Remote Controllers | Sensors











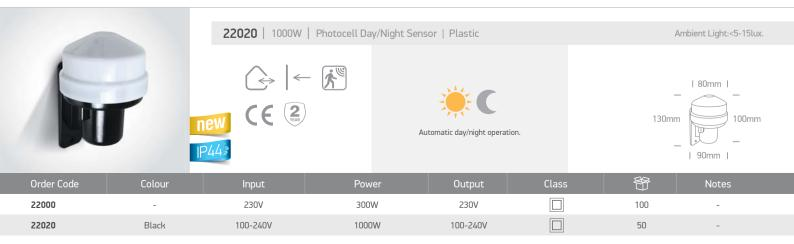








## Day/Night Photocell Sensor









Infrared Motion Sensors











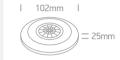


Detection Range: 360°


Detection Distance: Max. 6m (<24°C)

Time Delay:  $10\sec \pm 3\sec to 15\min \pm 2\min (adjustable)$ 

Ambient Light: <3-2000lux (adjustable) Installation height: 2,2-4m

















Detection Angle: 180°

Detection Distance: Max. 12m (<24°C)

Time Delay: 10sec ± 3sec to 15min ± 2 min (adjustable)

Ambient Light: <3-2000lux (adjustable) Installation height: 1,8-2,5m





22008 | 200W (LED) / 800W (Incandescent) | Recessed infrared motion sensor





160°, ( E 2







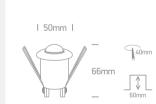
Detection Angle: 360°

Detection Distance: Max. 6m (<24°C)

Time Delay:  $10\sec \pm 3\sec to 15\min \pm 2\min (adjustable)$ 

Ambient Light: <3-2000lux (adjustable)

Installation height: 2,2-4m





22010 | 200W (LED) / 500W (Incandescent) | Infrared switch motion sensor

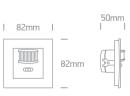


Detection Distance: Max. 9m (<24°C)

Time Delay:  $10\sec \pm 3\sec to 7min \pm 2 min (adjustable)$ 

Ambient Light:  $<3 \pm 2000$ lux (adjustable)

Installation height: 1-1,8m



Compatible with BS/EU Box.



IP20

Order Code	Colour	Power	Input	Class	8	Notes	
22004	White	300W (LED) / 800W (Incandescent)	230V		50	-	
22006	White	400W (LED) / 800W (Incandescent)	230V		50	-	
22008	White	200W (LED) / 800W (Incandescent)	230V		100	-	
22010	White	200W (LED) / 500W (Incandescent)	230V		100	-	





89024D | 24V DC | RGB+W controller | 31W/channel | 24V output











RGB+W controller with 8 programs. Maximum total output 124W (31Wx4). Colour and timing can be changed by remote bell push.





**89024E** | 100-240V | 0/1-10V output | RGB+W controller





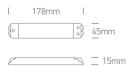






IP20

RGB+W controller with 8 programs. 0/1-10V output for connecting devices controlled by 0/1-10V input. Colour and timing can be changed by remote bell push.



Order Code	Input	Power	Output	Class	Dimmable	***	Notes
89024D	24V DC	4x31W	24V DC	<b>(III)</b>	YES	96	-
89024E	100-240V	-	0/1-10V		YES	96	-

647 > LED Control & Dimming www.1-light.eu





**89010D** | Dimmer controller for 12-24V | 180W@12V / 360W@24V | 1-10V | 1 channel



















## 12-24V DALI, Push to DIM Controller















### DALI to PWM

 Built-in push dimming • Dimming range 0,1-100%

**89100L** | DALI & Push to DIM Dimmer 12-24V | 75W@12V / 150W@24V | PWM dimming only

- No status changing < 0,05sec
  Push ON/OFF 0,1-1sec
  Dimming up or down 1,5-10sec
  Set 100% brightness > 11sec
- DALI agreement includes 16 groups & 64 addresses
   DALI agreement can be divided into 16 scenarios



Order Code	Input	Power	Output	Class	Dimmable	**	Notes
89010D	12-24V DC	180W@12V / 360W@24V	12-24V	(III)	YES	64	Use 1-10V dimmer
89100L	12-24V DC	75W@12V / 15NW@24V	12-24V		YES	200	DALL& Push to DIM

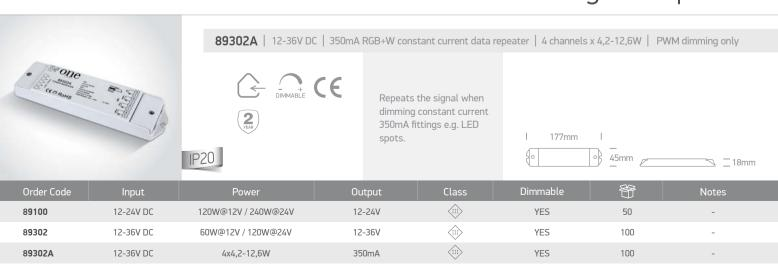
LED Control & Dimming < 648 www.1-light.eu



## 12-36V RGB+W Repeater



## 350mA Signal Repeater



649 > LED Control & Dimming www.1-light.eu









### Remote Controllers













Remote controller for dimming any constant voltage 12-24V LED fitting including LED strips, LED lamps, LED modules. 50 meters range, 2 memory



135mm 104mm

30mm \_ 20mm



20032 | 12-24V DC | Variable colour temperature controller & dimmer | 2 channels x 3A

settings, dimming by touch.

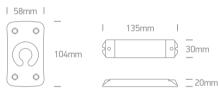
















IP20

IP20

20034 | 12-24V DC | RGB wireless controller & dimmer | 3 channels x 3A



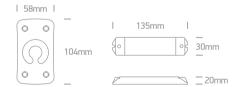








Remote controller for changing colours (RGB). Suitable for use with LED strips 7830/RGB. 50 meters range, includes dimmer control and programme modes.







20036 | 12-24V DC | RGB+W wireless controller & dimmer | 4 channels x 3A

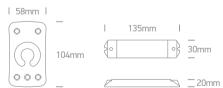








Remote controller for changing colours (RGB+W). Suitable for use with LED strips 7830/RGBW. 50 meters range, includes dimmer control and programme modes.



Order Code	Colour	Input	Power	Output	Class	Dimmable		Notes	
20030	White	12-24V DC	36W/ch@12V 72W/ch@24V	12-24V DC	(III)	YES	50	-	
20032	White	12-24V DC	36W/ch@12V 72W/ch@24V	12-24V DC	(III)	YES	50	-	
20034	White	12-24V DC	36W/ch@12V 72W/ch@24V	12-24V DC	(III)	YES	50	-	
20036	White	12-24V DC	36W/ch@12V 72W/ch@24V	12-24V DC	(III)	YES	50	-	